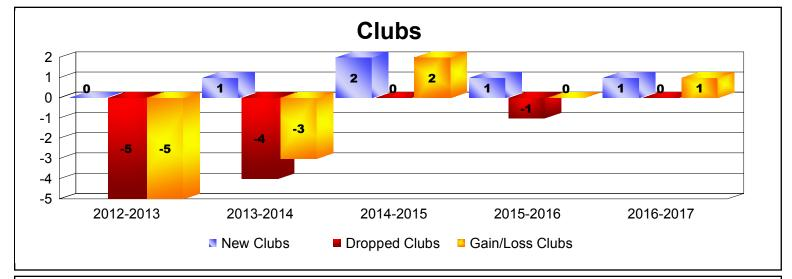
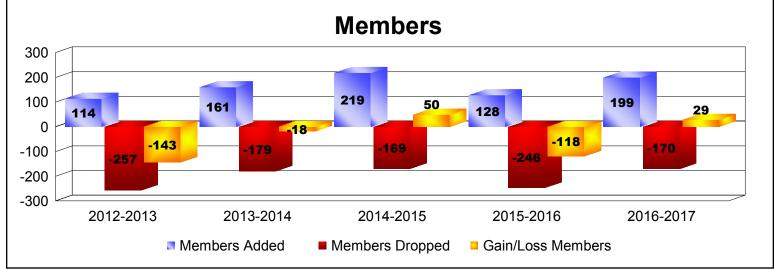
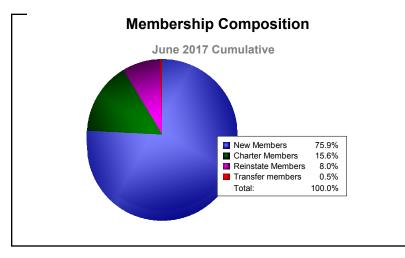
District 310 C

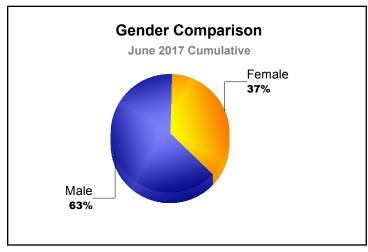
As of June 2017 Cumulative

Year	New Clubs	Dropped Clubs	Gain/ Loss Clubs	New Members	Charter Members	Reinstate Members	Transfer Members	Total Member Added	Total Members Dropped	Gain/ Loss Members
2012-2013	0	-5	-5	105	3	5	1	114	-257	-143
2013-2014	1	-4	-3	119	31	4	7	161	-179	-18
2014-2015	2	0	2	146	50	17	6	219	-169	50
2015-2016	1	-1	0	81	24	21	2	128	-246	-118
2016-2017	1	0	1	151	31	16	1	199	-170	29
Average	1	-2	-1	120	28	13	3	164	-204	-40









MBR0065 Page 1 of 1 7/21/2017 12:50:12PM